SANIFOS® 610

A single motor lifting station that can be used for pumping rainwater in applications both residential and commercial when the municipal drain supply is at too high a level for natural gravity drainage.

Designed for drainage of rainwater

Contains one high performance pumping system that will operate alternately for a failsafe system.



TECHNICAL CHARACTERISTICS

| Discharge | 63 mm |
|---------------------------|-----------------------|
| Motor | 1 x 1100 Watt |
| Voltage | 220-240 V / 50 Hz |
| Working Water Temperature | 35° C Max 70°C |
| | (intermittent) |
| Tank Volume | 612 L |
| Overall Measurements | 1140 x 1000 mm |
| Inlet Pipe Work | 40-110 mm |
| IP Rating | IP68 |
| Maximum flow rate | 35 m ³ /hr |
| Max discharge hight | 14 m (Q=0 L/min) |



APPLICATION







TOILET

BATH

HAND BASIN




SHOWER

MACHINE



KITCHEN SINK

SANIFOS: 610 SLD



A: 50 mm Discharge

B: 40-110 mm Inlets

C: 75mm Open Vent

Product Reference: FOS610SLD700SA

Saniflo

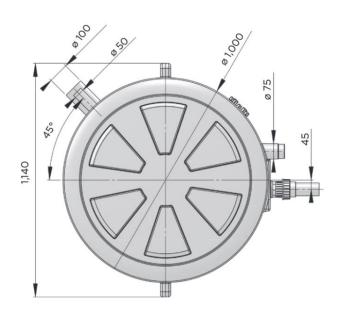


Shaking up water

Made in France to the highest standards, needs to be installed by a licensed plumber.



Note: Isolation valves should be fitted to the inlet pipework and discharge pipework to isolate the unit for servicing.



WHY CHOOSE THIS PRODUCT

Tough, reliable rain-water lifting station

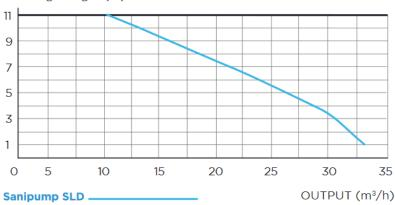
Perfect for outdoor installation below ground

612 L tank

Autonomous operation

Max operating temperature 70°C (intermittent)

Discharge height (m)



SANIFOS® 610

EQUIPPED WITH





Ball non return vale and shut off valve

ACCESSORIES (sold separately)

Shut-off valve used on the inlets for ease of maintenance



Saniflo



Shaking up wate

Made in France to the highest standards, needs to be installed by a licensed plumber.