


A dual motor lifting station that can be used for pumping residential to commercial wastewater when the sewer is at too high a level for natural gravity drainage.

Designed for drainage of single dwellings with multiple storeys.

Contains two separate load balanced pumps with high performance pumping systems that will operate alternately for a failsafe system.



TECHNICAL CHARACTERISTICS

Discharge	50 mm
Motor	2 x 1500 Watts / 2 x 6A
Voltage	220-240 V / 50 Hz
Working Water Temperature	35° C Max 70°C
	(intermittent)
Tank Volume	612 L
Product Weight	88kg's
Overall Measurements	1140 x 1000 mm
Inlet Pipe Work	6 x 40-110 mm
IP Rating	IP68
Maximum flow rate	26 m ³ /hr
Max discharge hight	14 m (Q=0 L/min)

SANIPUMP® Inside

> Vortex **Impeller**



Float switch

APPLICATION







BATH

HAND BASIN



WASHING



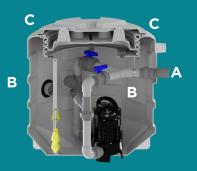
SHOWER

MACHINE



KITCHEN SINK

SANIFOS® 610



A: 50 mm Discharge

B: 6 x 40-110 mm Inlets

C: 2 x 75mm Open Vent

Product Reference: FOS610

Saniflo

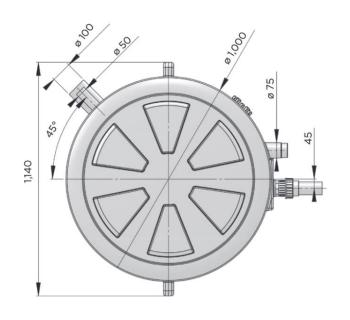


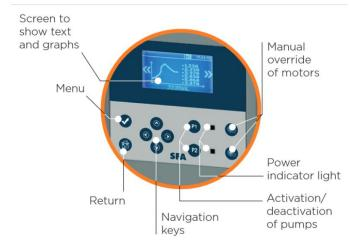
Shaking up water

Made in France to the highest standards, needs to be installed by a licensed plumber.



Note: Isolation valves should be fitted to the inlet pipework and discharge pipework to isolate the unit for servicing.





WHY CHOOSE THIS PRODUCT

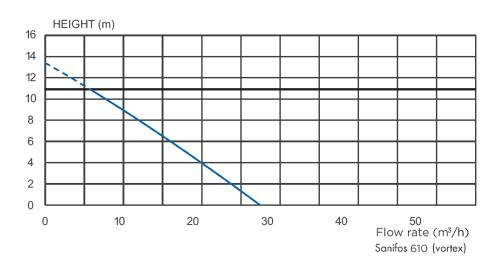
Tough, reliable macerating lifting station

Perfect for outdoor installation below ground

612 L tank

Autonomous operation

Max operating temperature 70°C (intermittent)



SANIFOS® 610

EQUIPPED WITH

Vortex Impeller




HF Alarm



Smart Control Box





Ball non return vale and shut off valve

ACCESSORIES (sold separately)

Shut-off valve used on the inlets for ease of maintenance



Saniflo



Shaking up wate

Made in France to the highest standards, needs to be installed by a licensed plumber.