

An automatic lifting station that can be used for pumping residential to commercial wastewater when the sewer is at too high a level for natural gravity drainage.

Designed for drainage of single dwellings incorporating bathrooms, kitchen and laundry room.

Contains one high performance pumping system, the single grinder pump, with float activation method.



TECHNICAL CHARACTERISTICS

Discharge	50 mm
Motor	1500 Watts / 6A
Voltage	220-240 V / 50 Hz
Working Water Temperature	35° C Max 70°C
	(intermittent)
Tank Volume	280 L
Product Weight	38kg's
Overall Measurements	1023 x 760 mm
Inlet Pipe Work	40-50 / 110 mm
IP Rating	IP68
Motor Cable Length	10m
Maximum flow rate	26 m³/hr
Max discharge hight	14 m (Q=0 L/min)

SANIPUMP® Inside

> Vortex Impeller



Float switch

APPLICATION







COILET

BATH

HAND BASIN



WASHING MACHINE



SHOWER


DISHWA



SINK

SANIFOS 280

•



A: 50 mm Discharge

B: 40-110 mm Inlets

C: 75mm Open Vent

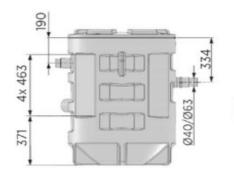
Product Reference: FOS280

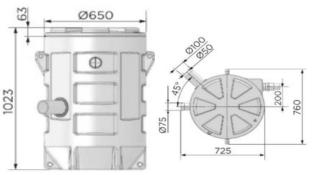
Saniflo



Shaking up water

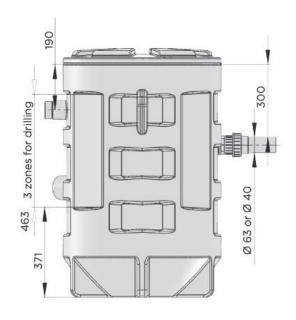
Made in France to the highest standards, needs to be installed by a licensed plumber.







Note: Isolation valves should be fitted to the inlet pipework and discharge pipework to isolate the unit for servicing.



WHY CHOOSE THIS PRODUCT

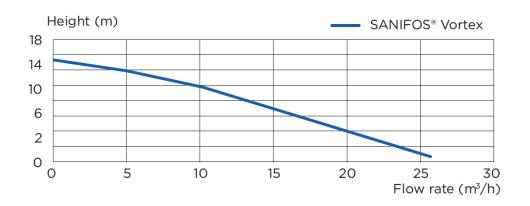
Tough, reliable macerating lifting station

Perfect for outdoor installation below ground

280 L tank

Autonomous operation

Max operating temperature 70°C (intermittent)




SANIFOS 280

EQUIPPED WITH

Vortex Impeller





Ball non return vale and shut off valve



ACCESSORIES (sold separately)

Shut-off valve used on the inlets for ease of maintenance



Saniflo



Shaking up wate

Made in France to the highest standards, needs to be installed by a licensed plumber.